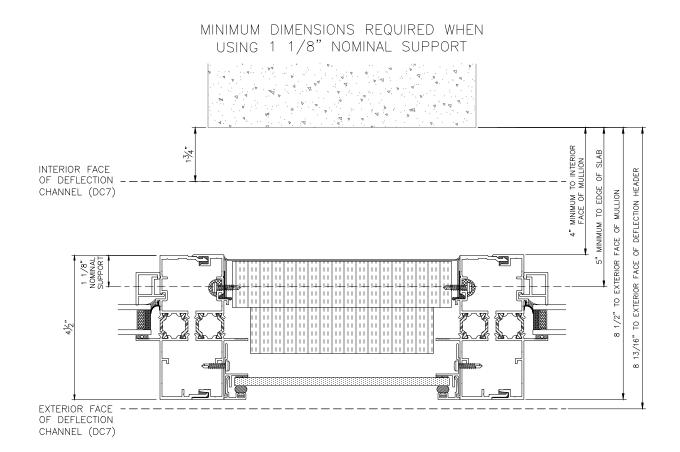
MINIMUM DIMENSIONS REQUIRED WHEN USING 2 1/8" NOMINAL SUPPORT INTERIOR FACE OF DEFLECTION EXTERIOR FACE OF WITHOUT 10 EXCEDTE OF EXTERIOR FACE OF DESECTION IN TO EXTERIOR FACE OF DESECTION EXTERIOR FACE OF DESECTION IN TO EXTERIOR FACE OF DESECTION



STARLINE WINDOWS

CHANNEL (DC6)

19091 36th Avenue, Surrey, B.C. V3Z 0P6 Phone: (604) 882-6855 Fax: (604) 882-6890 Website: www.starlinewindows.com NOTE:THE WINDOW/DOOR INSTALLATION DETAILS SHOWN HERE ARE A SUGGESTED METHOD OF INSTALLATION. PLEASE CHECK WITH YOUR WATER PROOFING/BUILDING ENVELOPE CONSULTANT FOR AN INSTALLATION METHOD APPROPRIATE FOR YOUR BUILDING AND ENVELOPE.

PROJECT:

COLUMN SETBACK REQUIREMENTS - SERIES 9000

SCALE: 4"= 1'-0" ORIGINAL DRAWING DATE:

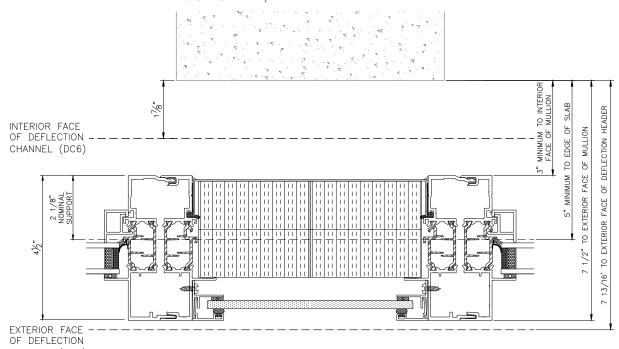
January 31, 2023

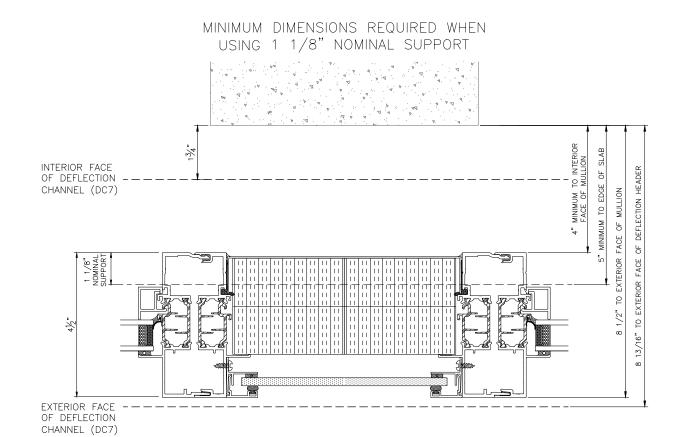
ΤK

/ 31, 2023

PAGE:
9.1

MINIMUM DIMENSIONS REQUIRED WHEN USING 2 1/8" NOMINAL SUPPORT





STARLINE WINDOWS

CHANNEL (DC6)

19091 36th Avenue, Surrey, B.C. V3Z 0P6 Phone: (604) 882-6855 Fax: (604) 882-6890 NOTE:THE WINDOW/DOOR INSTALLATION DETAILS SHOWN HERE ARE A SUGGESTED METHOD OF INSTALLATION. PLEASE CHECK WITH YOUR WATER PROOFING/BUILDING ENVELOPE CONSULTANT FOR AN INSTALLATION METHOD APPROPRIATE FOR YOUR BUILDING AND ENVELOPE.

PROJECT:

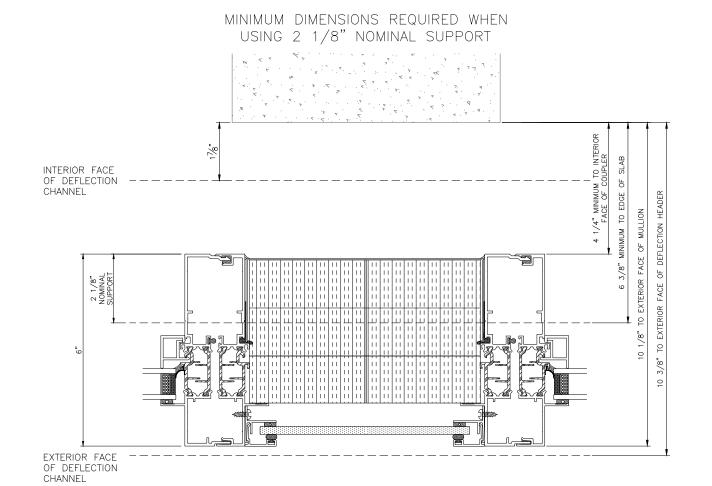
COLUMN SETBACK REQUIREMENTS - SERIES 9200

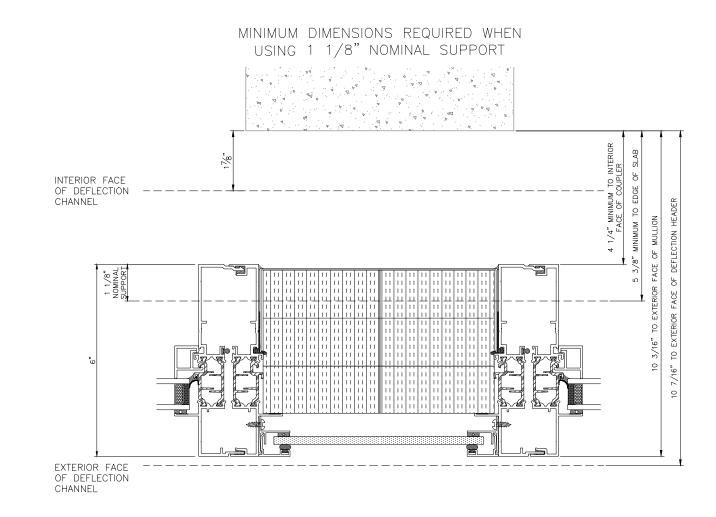
SCALE: 4"= 1'-0" original drawing date:

January 31, 2023

January 31, 2023

DRAWN BY: PAGE: PAGE: 9.1





STARLINE WINDOWS

19091 36th Avenue, Surrey, B.C. V3Z 0P6 Phone: (604) 882-6855 Fax: (604) 882-6890

NOTE:THE WINDOW/DOOR INSTALLATION DETAILS SHOWN HERE ARE A SUGGESTED METHOD OF INSTALLATION. PLEASE CHECK WITH YOUR WATER PROOFING/BUILDING ENVELOPE CONSULTANT FOR AN INSTALLATION METHOD APPROPRIATE FOR YOUR BUILDING AND ENVELOPE.

COLUMN SETBACK REQUIREMENTS - SERIES 9600

4"= 1'-0"

January 31, 2023 DRAWN BY:

PAGE: **9.1** ΤK